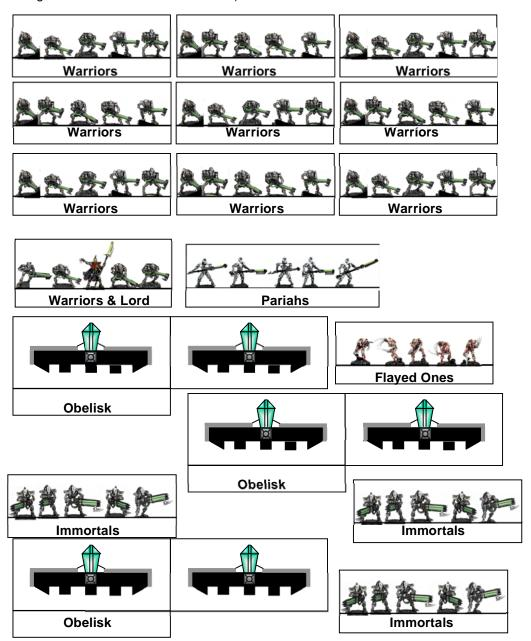
EPIC


Necron Play-test figures By Greg Bak


For use as proxies when play testing the Necron experimental list.

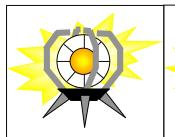
Directions:

- 1.Cut out paper Necron Play-test figures. If figure has reverse side, fold and glue.
- 2. Fold bases back and glue on epic size bases (1x4 cm for infantry, 2x2cm for destroyers / Tomb Spyders, larger bases as required for war engines / spacecraft).
- 3. Game on!
- 4.Note: For a more detailed effect, cut out each figure individually and place them at different depths and angles (not always on line and facing straight ahead). This takes a little more time, but figures look much better in the end).














AEonic Orb


C'Tan the Nightbringer



Abattior











Obelisk



Mixed Destroyers